



£1,895

Providing Value









REGISTER

11 ways to honour your grandparents on your wedding day

Make your grandparents a special part of your wedding day

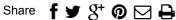
23 August 2017 - 11:00pm

Submitted by: Clemmie Millbank













Involve your grandparents. Image: Pinterest/Christian OTH Studio

Want to make your grandparents an important part of your wedding day? Whether they're still with you or not, here are some lovely ways to include beloved family members in your big day.

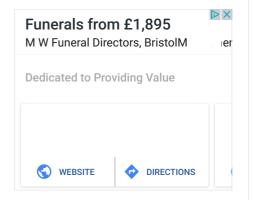
If they're still with you...

1. Ask a grandparent to do a special reading

Nothing will make your ceremony more memorable than a special reading from a grandparent. Ask them to choose something as a surprise or perhaps read something they had at their own wedding!

2. Ask to borrow a family heirloom from them

Need to cross your 'something borrowed' off the list? A special piece of jewellery is a



FREE NEWSLETTER

Type your email address here.

By clicking on the 'Sign Up' button, you are agreeing to *Perfect Wedding*'s terms & conditions. You can opt-out at any time.

FRFF PLANNING TOOLS



TOOLS, TIPS AND MORE



POPULAR

RECENT



THE TOP 50 BRIDAL **BOUTIQUES**

100 WEDDING TABLE NAME IDEAS

6 LOVELY WAYS TO INCORPORATE FAMILY WEDDINGS INTO YOUR OWN

3. Ask your grandma to be a flower girl or bridesmaid

The flower girl role is not just for kids! A pair of grannies look equally fabulous sprinkling confetti down the aisle.



4. Ask you grandfather to be the ring bearer or be a witness

Also not just a job for little children. This is a chance for your grandad to have an important role in the ceremony.

WEDDING ROLES OTHER THAN BRIDESMAIDS OR USHERS

5. Give them a boutonniere or corsage

A little touch of florals will help to make your grandparents feel like party of the bridal party.

6. Give them your bouquet rather than throwing it

If your grandparents have had a long marriage, honour it by gifting them the bouquet rather than throwing it to the single girls.

6 ALTERNATIVES TO TOSSING THE BOUQUET

7. Ask them to take your first dance

Not a fan of the spotlight? Ask your grandparents to show you how it's done (although you might want to give them a bit of prior warning!) - hot a dry eye in the house guaranteed! Or you could ask your grandparents which song they danced to at their wedding and borrow it for yours.



TOP 25 LONDON WEDDING SHOPS



14 ALTERNATIVE READINGS FOR WEDDING CEREMONIES



100 ALL TIME BEST FIRST DANCE WEDDING SONGS



START YOUR WEBSITE

 \triangleright

PROMOTIONS

Six gifts to get your wedding team

Struggling for ideas when it comes to 'thank...

A sweet way to WOW your guests



THIS WEEK'S POLL

Are you asking your mother-inlaw to help with your wedding planning?



Image: Pinterest

If they've passed away

Leave a seat for them

Mark a seat out for them in the ceremony and place a photo and a flower there. Every time you look out at your guests you'll see it and remember them.



Image: Pinterest

Create a 'family tree'

Select a special tree at your wedding reception and decorate it with photos of loved ones who are no longer with you.

No, I'd rather not ask...

VOTE

SAVE THE DATE

Jenny Packham Sample Sale - 23 November 2017

MORE DATES

Carry your loved ones with you, by attaching tiny framed photos to your bouquet ribbons.



Burn a candle for them

Leave a candle burning throughout your ceremony to honour your lost loved ones.

Want more? Here are eight ways to include everyone in your wedding day and 10 ways to make your guests feel special

Categories: | Planning Tips |

Tags: I wedding ceremony I wedding day I wedding planning I

6 things to do before you put on your wedding dress PREVIOUS ARTICLE

How to prepare your hair for your wedding day **NEXT ARTICLE**

Share this article

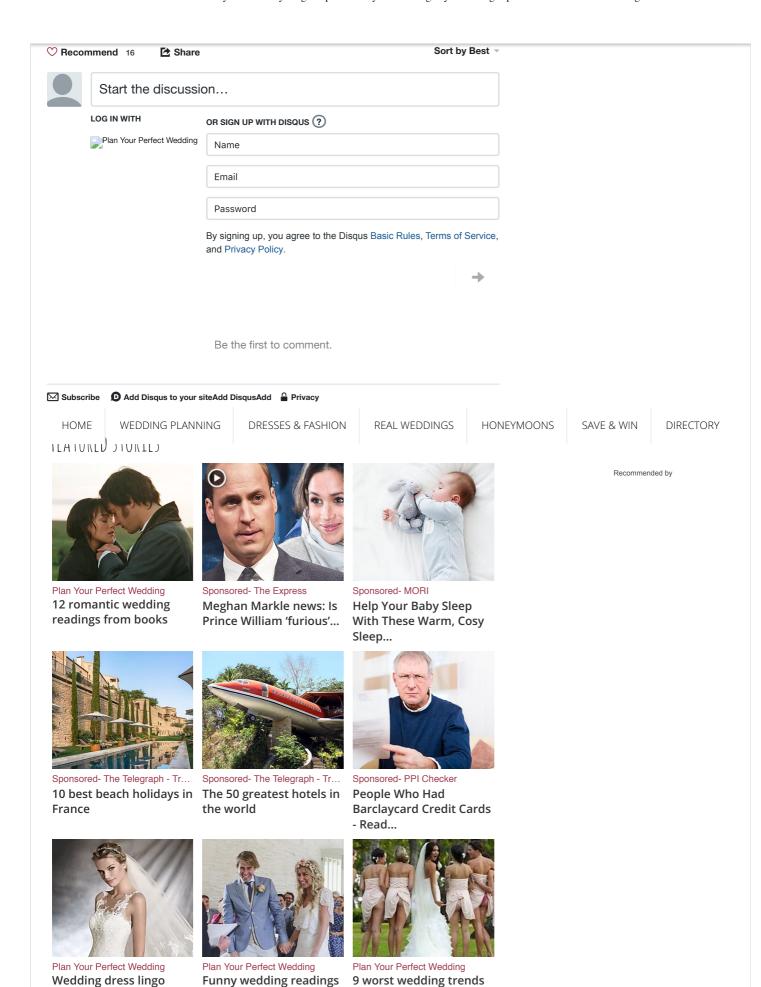












guaranteed to make

you...

for your ceremony

explained - a guide to...



We use cookies to improve your experience of our website. Cookies perform functions like recognising you each time you visit and delivering advertising messages that are relevant to you. Read more here